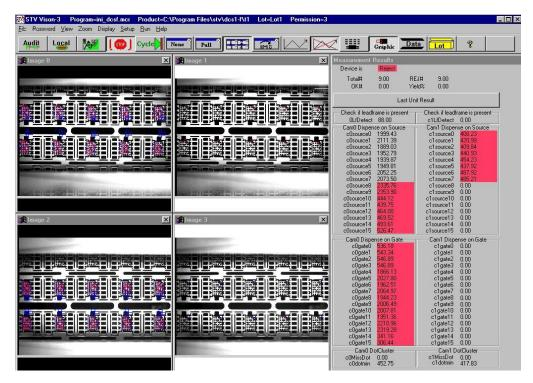
STVision Sommer Technology for Vision Bergstraße 5 a 85410 Haag TEL. 0049- 81 Germany FAX 0049- 81



TEL. 0049- 8167 – 8615 FAX 0049- 8167 – 957714 Mobil 0049- 178- 695 2889

Vision 3 / DCS1F Dispense Check System for FlipChip Bonders Jan 2005 STVision



Dispense of solder paste in small quantities is critical. Uneven dispense points may occur because of

- Air bubbles in the container,
- Air from changing the container,
- Uneven solder paste (old, not kept at the correct temperature),
- Block of the tool.

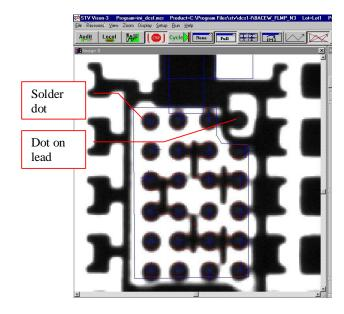
The process is getting even more critical with growing number of dots, which is typical for flip chip die attach, BGA, where the bumps must make contact to the dispense dot in the reflow. The STV system measures every single dot size exactly in its size and volume. It executes a cluster analysis and position measurement to find misalignment of the dispense tool. It find the defect solder dots directly in the bonder, after the dispense step, and before the die attach. It can instruct to skip bond, and saves expensive material and increases the yield.

Small BGA dot arrays must utilize this vision system for 100% quality in the production.

Operation Mode


Two modules include high resolution array cameras, illumination, and all necessary optical components. These modules are easily moved into the indexer track, or removed for service and maintenance.

Each camera view is the whole leadframe width. Matrix frames are la number of solder dots, such as this:



The dots may have some flux material around. The system ignores the flux, and calculates each dot size, its densitometric volume, its position (centering to the pad)with reference to its "ideal" position (defined in the CAD cluster table).

Most critical is the dot on the individual lead. Here the bond are is extremely small, so a perfect alignment is critical:



Dispense Tool: This tool measures the total dispense size for the pad, and for the individual lead. This includes all dots. Any variation in the viscosity of the past, temperature etc. is recognized. This tool monitors the "global" dispense process, and generates an alarm if these parameters are out of spec.

Cluster Tool: This measures the exact size of every single dot on the pad, and analyze a cluster analysis of each location. It rejects individual defect dots, e.g. caused by blocks in the individual nozzle of the tool. The total dispense volume may even be ok, since the past of the missing dot may be added to the other dots.

Alignment tool: The system calculates the centering of all dots relative to the position of the pad. Misaligned tools are immediately recognized.

Camera	Parameter	Dimension	# of dots	Not restricted	
Resolution	1280 x 1024	Pixel	# of die per image	<= 30	
Image	50 x 40	Mm	Performance	7000	Cycles / sec
Pixel size (configurable)	40	Micron	Interface to bonder	Custom	
Accuracy dot size	<= 5	Micron			
Min dot size	>= 80	Micron]		

Technical Data